



Lecture 9

Markov processes

Randall Romero Aguilar, PhD I Semestre 2018

Last updated: May 23, 2018

Universidad de Costa Rica EC3201 - Teoría Macroeconómica 2

Table of contents

- 1. Stochastic process
- 2. The first-order autoregressive process
- 3. Markov chains

Introduction

- Markov processes are an indispensable ingredient of DSGE models.
- They preserve the recursive structure that these models inherit from their deterministic relatives.
- In this lecture we review a few results about these processes that we will need repeatedly in the modeling of business cycles.

Stochastic process

Stochastic Process

A stochastic process is a time sequence of random variables $\{Y_t\}_{t=-\infty}^{\infty}$.

Two types of processes:

- **Continuous** if realizations are taken from an interval of the real line $Y_t \in [a,b] \subseteq \mathbb{R}$.
 - **Discrete** if there is a countable number of realizations $Y_t \in \{y_1, y_2, \dots, y_n\}.$

i.i.d. Stochastic Process

- The elements of a stochastic process are identically and independently distributed (iid for short), if the probability distribution is the same for each member of the process Z_t and independent of the realizations of other members of the process.
- In this case

$$\mathbb{P}[Y_1 = y_1, Y_2 = y_2, \dots, Y_T = y_T] =$$

$$\mathbb{P}(Y_1 = y_1) \times \mathbb{P}(Y_2 = y_2) \times \dots \times \mathbb{P}(Y_T = y_T)$$

Unconditional moments

· Unconditional cumulative distribution function

$$F_{Y_t}(y) = \mathbb{P}\left[Y_t \leq y\right]$$

Unconditional expectation (mean)

$$\mu_t \equiv \mathbb{E}(Y_t) = \int_{-\infty}^{\infty} y \, dF_{Y_t}(y)$$

Unconditional variance

$$\gamma_{0t} \equiv \mathbb{E} (Y_t - \mu_t)^2 = \int_{-\infty}^{\infty} (y - \mu_t)^2 dF_{Y_t}(y)$$

Autocovariance

$$\gamma_{jt} \equiv \mathbb{E}\left(Y_t - \mu_t\right) \left(Y_{t-j} - \mu_{t-j}\right)$$

Stationarity

If neither the mean μ_t nor the autocovariances γ_{jt} depend on the date t, then the process for Z_t is said to be covariance-stationary or weakly stationary:

$$\mathbb{E}\left(Y_{t}\right)=\mu \qquad \quad \text{for all } t$$

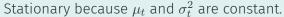
$$\mathbb{E}\left(Y_{t}-\mu\right)\left(Y_{t-j}-\mu\right)=\gamma_{j} \qquad \quad \text{for all } t \text{ and any } j$$

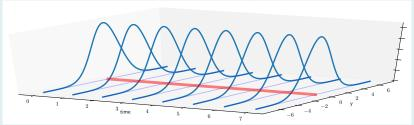
Example 1:

processes

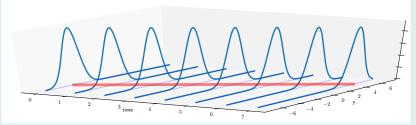
Stationary and nonstationary

Suppose Y_t is a stochastic process such that $Y_t \sim N(\mu_t, \sigma_t^2)$

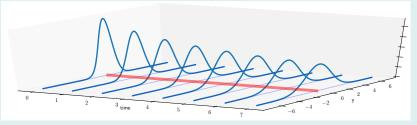




Nonstationary because μ_t is changing over time.



Nonstationary because σ_t^2 is changing over time.



White noise

• The basic building block for the processes considered in this lecture is a sequence $\{\epsilon_t\}$ whose elements have mean zero and variance σ^2 ,

$$\mathbb{E}\left(\epsilon_{t}\right)=0$$
 (zero mean)
$$\mathbb{E}\left(\epsilon_{t}^{2}\right)=\sigma^{2}$$
 (constant variance)
$$\mathbb{E}\left(\epsilon_{t}\epsilon_{\tau}\right)=0 \quad \text{for } t\neq \tau$$
 (uncorrelated terms)

· If the terms are normally distributed

$$\epsilon_t \sim N(0, \sigma^2)$$

the we have the Gaussian white noise process.

process _____

The first-order autoregressive

Definition of a AR(1) process

• A first-order autoregression, denoted AR(1), satisfies the following difference equation:

$$Y_t = c + \phi Y_{t-1} + \epsilon_t$$

where $\{\epsilon_t\}$ is a white noise sequence.

- It is stationary if and only if $|\phi| < 1$.
- In what follows, we assume the process is stationary.

$MA(\infty)$ representation of a AR(1) process

If the AR(1) process is stationary, it can be written

$$Y_t = \frac{c}{1 - \phi} + \epsilon_t + \phi \epsilon_{t-1} + \phi^2 \epsilon_{t-2} + \phi^3 \epsilon_{t-3} + \dots$$

Conditional versus unconditional mean

The conditional mean given the previous observation is

$$\mathbb{E}[Y_t \mid Y_{t-1}] = c + \phi Y_{t-1}$$

The unconditional mean is

$$\mu \equiv \mathbb{E}[Y_t] = \frac{c}{1 - \phi}$$

• Since $c=(1-\phi)\mu$, the AR(1) process can be written as deviations from 'equilibrium'

$$Y_t - \mu = \phi(Y_{t-1} - \mu) + \epsilon_t$$

Impulse-response

• Starting with Y_{t-1} , the value of Y_{t+s} will be

$$Y_{t+s} - \mu = \phi^{s+1}(Y_{t-1} - \mu) + \phi^s \epsilon_t + \phi^{s-1} \epsilon_{t+1} + \dots + \phi \epsilon_{t+s-1} + \epsilon_{t+s}$$

• Suppose that starting in 'equilibrium' $(Y_{t-1} - \mu = 0)$ there is a time-t transitory shock $(\epsilon_t = \nu)$ but no more shocks thereafter $(\epsilon_{t+1} = \cdots = \epsilon_{t+s} = 0)$. Then

$$Y_{t+s} - \mu = \phi^s \nu$$

- · This is known as an impulse-response function.
- Notice that the process will return to equilibrium as long as $|\phi| < 1$.

Conditional versus unconditional variance

The conditional variance given the previous observation is

$$Var[Y_t | Y_{t-1}] = Var[c + \phi Y_{t-1} + \epsilon_t | Y_{t-1}] = \sigma^2$$

· The unconditional mean is

$$\gamma_0 \equiv \operatorname{Var}[Y_t] = \frac{\sigma^2}{1 - \phi^2}$$

• Notice that $\gamma_0 > \operatorname{Var}[Y_t \mid Y_{t-1}]$

Autocovariance and autocorrelation

• The autocovariance is given by

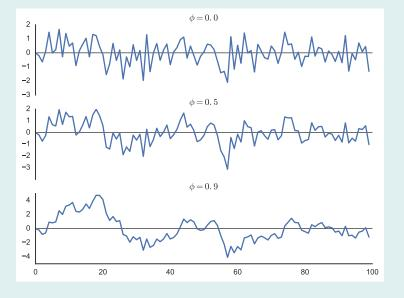
$$\gamma_j = \phi^j \gamma_0 \qquad (j = 1, 2, \dots)$$

• The autocovariance is given by

$$\rho_j = \phi^j \qquad (j = 1, 2, \dots)$$

Realizations of an AR(1) process

Example 2:



The three processes are build from the same white noise realization. Notice how process becomes more persistent as ϕ approaches 1.

Markov chains

Markov property

A stochastic process $\{Z_t\}_{t=0}^{\infty}$ has the Markov property if for all $k \geq 1$ and all t,

$$\mathbb{P}[Z_{t+1} | Z_t, Z_{t-1}, \dots, Z_{t-k}] = \mathbb{P}[Z_{t+1} | Z_t]$$

That is, the the probability distribution of Z_{t+1} only depends upon the realization of Z_t .

AR(1) process

Example 3:

• The AR(1) process is a Markov process:

$$Z_t = (1 - \rho)\bar{Z} + \rho Z_{t1} + \epsilon_t$$

where $\rho \in [0,1)$, and $\epsilon_t \sim \mathrm{iid} N(0,\sigma^2)$ is a white noise process.

• Given Z_t , next period's variable Z_{t+1} is normally distributed with:

mean:
$$\mathbb{E}(Z_{t+1} | Z_t) = (1 - \rho)\bar{Z} + \rho Z_t$$

variance: $Var(Z_{t+1} | Z_t) = \sigma^2$

Markov Chains

Markov chains are discrete valued Markov processes. They are characterized by three objects:

- 1. The n different realizations of Z_t , represented by the column vector $z=[z_1,z_2,\ldots,z_n]'$.
- 2. The probability distribution of the initial date t=0, $\pi_0=[\pi_{01},\pi_{02},\ldots,\pi_{0n}]'$, where $\pi_{0i}=\mathbb{P}[Z_0=z_i]$.
- 3. The transition matrix $P=(p_{ij})$, where $p_{ij}=\mathbb{P}[Z_{t+1}=z_j\,|\,Z_t=z_i]$, representing the dynamics of the process.

Notice that

- $p_{ij} \geq 0$ and $\sum_{j=1}^{n} p_{ij} = 1$.
- $\pi_{0i} \geq 0$ and $\sum_{i=1}^{n} \pi_{0i} = 1$.

Example 4:

Unemployment

A worker can either be employed or unemployed:

- If unemployed, she will get a job with probability p=45%
- If employed, she will lose her job with probability q=5%

The worker is employed at t=0. Then the Markov chain is:

outcomes {unemployed, employed} or
$$z = \begin{bmatrix} 0 \\ 1 \end{bmatrix}$$
.

initial probability
$$\pi_0 = \begin{bmatrix} 0 \\ 1 \end{bmatrix}$$
.

transition probability
$$P = \begin{bmatrix} 1-p & p \\ q & 1-q \end{bmatrix} = \begin{bmatrix} 0.55 & 0.45 \\ 0.05 & 0.95 \end{bmatrix}$$



Example 5:

Credit ratings

Transition of the credit ratings from one year to the next:

	AAA	AA	А	BBB	ВВ	В	CCC	D	N.R.
AAA	90.34	5.62	0.39	0.08	0.03	0	0	0	3.5
AA	0.64	88.78	6.72	0.47	0.06	0.09	0.02	0.01	3.21
Α	0.07	2.16	87.94	4.97	0.47	0.19	0.01	0.04	4.16
BBB	0.03	0.24	4.56	84.26	4.19	0.76	0.15	0.22	5.59
BB	0.03	0.06	0.4	6.09	76.09	6.82	0.96	0.98	8.58
В	0	0.09	0.29	0.41	5.11	74.62	3.43	5.3	10.76
CCC	0.13	0	0.26	0.77	1.66	8.93	53.19	21.94	13.14
D	0	0	0	0	1	3.1	9.29	51.29	37.32
N.R.	0	0	0	0	0	0.1	8.55	74.06	17.07

Transition probabilities are expressed in %.

- Higher ratings are more stable: the diagonal coefficients of the matrix go decreasing.
- Starting from the rating AA it is easier to be downgraded (probability 6.72%) than to be upgraded (probability 0.64%).

Transition over multiple periods

- The transition matrix is also called a stochastic matrix.
- It defines the probabilities of moving from one value of the state to another in one period.
- The probability of moving from one value of the state to another in two periods is determined by P2 because

$$\mathbb{P}[Z_{t+2} = z_j | Z_t = z_i]$$

$$= \sum_{h=1}^n \mathbb{P}[Z_{t+2} = z_j | Z_{t+1} = z_h] \times \mathbb{P}[Z_{t+1} = z_h | Z_t = z_i]$$

$$= \sum_{h=1}^n P_{ih} P_{hj} = P_{ij}^{(2)}$$

The unconditional distribution

The probability distribution of Z_t evolves according to $\pi'_{t+1}=\pi'_tP$. Therefore $\pi'_1=\pi'_0P$ $\pi'_2=\pi'_0P^2$ \vdots $\pi'_k=\pi'_0P^k$

The limit for $k \to \infty$ is the time invariant, stationary, or ergodic distribution of the Markov chain. It is defined by

$$\pi' = \pi' P \quad \Leftrightarrow \quad (I - P')\pi = 0$$

The limit exist and is independent of the initial distribution π_0 if $p_{ij}^{(k)} > 0$ for some integer $k \ge 1$.

Example 6:

Unemployment (cont.)

For the worker who can either be employed or unemployed according to Markov matrix

$$P = \begin{bmatrix} 1 - p & p \\ q & 1 - q \end{bmatrix} = \begin{bmatrix} 0.55 & 0.45 \\ 0.05 & 0.95 \end{bmatrix}$$

the stationary distribution $\begin{bmatrix} x & 1-x \end{bmatrix}'$ is the solution to:

$$\left\{ \begin{bmatrix} 1 & 0 \\ 0 & 1 \end{bmatrix} - \begin{bmatrix} 1-p & q \\ p & 1-q \end{bmatrix} \right\} \begin{bmatrix} x \\ 1-x \end{bmatrix} = \begin{bmatrix} p & -q \\ -p & q \end{bmatrix} \begin{bmatrix} x \\ 1-x \end{bmatrix} = \begin{bmatrix} 0 \\ 0 \end{bmatrix}$$

Then $x=\frac{q}{p+q}$ and the stationary distribution is: $\begin{bmatrix} 0.1\\0.9 \end{bmatrix}$. This means that the long run probability of being unemployed is 10%.

References



Heer, Burkhard and Alfred Maußner (2009). *Dynamic General Equilibrium Modeling. Computational Methods and Applications*. 2nd ed. Springer-Verlag Berlin Heidelberg. 702 pp. ISBN: 978-3-642-03148-9.